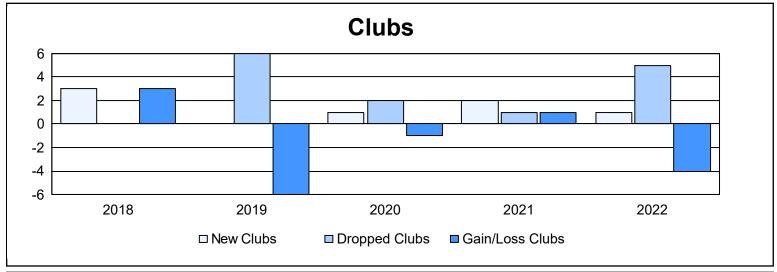
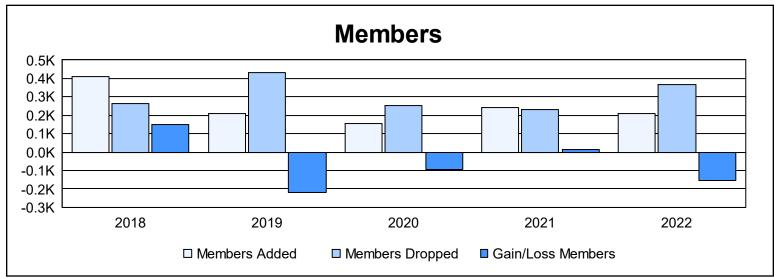
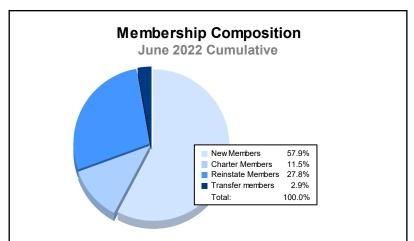
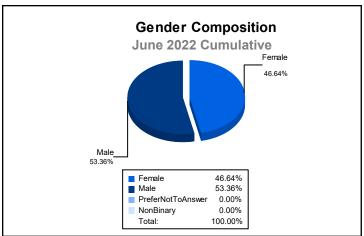
District LC 12 As of June 2022 Cumulative

Year	New Clubs	Dropped Clubs	Gain/ Loss Clubs	New Members	Charter Members	Reinstate Members	Transfer Members	Total Member Added	Total Members Dropped	Gain/ Loss Members
2017-2018	3	0	3	303	72	27	9	411	262	149
2018-2019	0	6	-6	150	23	20	16	209	430	-221
2019-2020	1	2	-1	86	35	35	1	157	251	-94
2020-2021	2	1	1	165	50	22	6	243	231	12
2021-2022	1	5	-4	121	24	58	6	209	366	-157
Average	1	3	-1	165	41	32	8	246	308	-62









MBR0065 Page 2 of 2 6/8/2023 7:57:03AM